

Table of Contents

Costume Information for Lil' Funky Freedom, Funky Freedom, and ALL OTHER Hip Hop Classes including the Finale IN THAT ORDER.

*Dancers in Hip Hop are asked to provide their own costumes in most cases.

Scroll down to find your classes Costume Guidelines. PLEASE NOTE - Some classes have the same color scheme. Be sure to check the Class Day & Time for accuracy.

*The Costume Book for Ballet, Contemporary, Jazz, Tap, & Combo Classes are in a separate PDF.

LIL' FUNKY FREEDOM - Justin Madfes (Monday @ 2:45, Thursday @ 2:40 &

Friday @ 2:45)

"Un Poco Loco"

Costume: JiM providing dress for girls and the shirt & shorts for boys.

Girls: provide their own shorts to wear under dress.



Socks & Shoes: Any shoes that match the color scheme that are secure, can't fall off and allow for dancing.

Hair: Hair can be in a ponytail, half up/half down or any style except completely down to avoid covering faces. Boys' hair should be neat and styled.

FUNKY FREEDOM - Justin Madfes (Thursday @ 3:15 & Friday @ 3:30) "Shake It Off"

Outfit: Put together an outfit that is <u>Black</u>, <u>White</u> <u>and</u> <u>Assorted Neon Colors</u>. Use as many neon colors as possible. We want each student to be an individual with their own style. This can be pulled from the closet, borrowed, purchased at a thrift store or be a new school/Halloween outfit for later. The idea is for them to be able to wear some of it again or have worn it.

Be creative: Think layers, patterns and textures to create an edgy, yet age-appropriate outfit. Create a funky, urban, semi-street wearable outfit with a flare (using neon.) A little bling like sequins and rhinestones are good. Words are okay but only if they are **BOLD** and go with the dance!

Accessories: Jewelry, gloves, hats, and hair pieces are okay...but must be completely secure and not able to fall off.

Shoes: Any shoes that match the color scheme that are secure, can't fall off and good for dancing.

Hair: Hair can be in a ponytail, half up/half down or any style except completely down to avoid covering faces. Keep in mind if dancers are in another number before or after Hip Hop that require a specific style, they may want to simply go with that one. Boys' hair should be neat and styled if not wearing a hat.



<u>HIP HOP (Ages 5-6)</u> - Justin Madfes (Monday @ 3:30, Wednesday @ 3:00, Thursday (PL) @ 4:00 & Friday @ 4:15) "Car Wash"

Outfit: Put together an outfit that is <u>Black</u>, <u>White and Yellow</u>. We want each student to be an individual with their own style. This can be pulled from the closet, borrowed, purchased at a thrift store or be a new school/Halloween outfit for later. The idea is for them to be able to wear some of it again or have worn it.

Be creative: Think layers, patterns, and textures to create an edgy, yet age-appropriate outfit. Create a funky, urban, semi-street wearable outfit with a flare. Words are okay but only if they are **BOLD** and go with the dance!

Accessories: Jewelry, gloves, hats, and hair pieces are okay...but must be completely secure and not able to fall off.

Shoes: Any shoes that match the color scheme that are secure, can't fall off and good for dancing.

Hair: Hair can be in a ponytail, half up/half down or any style except completely down to avoid covering faces. Boys' hair should be neat and styled if not wearing a hat.



HIP HOP (Ages 7-8) - Justin Madfes (Monday @ 4:30, Wednesday @ 3:50, & Thursday (PL) @ 4:50) "Do You Remember"

Outfit: Put together an outfit that is <u>Black</u>, <u>White</u>, <u>and Purple</u>. We want each student to be an individual with their own style. This can be pulled from the closet, borrowed, purchased at a thrift store or be a new school/Halloween outfit. The idea is for them to be able to wear some of it again or have worn it.

Be creative: Think layers, patterns, and textures to create an edgy, yet age-appropriate outfit. Create a funky, urban, semi-street wearable outfit with a flare. A little bling like sequins and rhinestones are good. Words are okay but only if they are **BOLD** and go with the dance!

Accessories: Jewelry, gloves, hats, and hair pieces are okay...but must be completely secure and not able to fall off.

Shoes: Any shoes that match the color scheme that are secure, can't fall off and good for dancing.

Hair: Hair can be in a ponytail, half up/half down or any style except completely down to avoid covering faces. Keep in mind if dancers are in another number before or after Hip Hop that require a specific style, they may want to simply go with that one. Boys' hair should be neat and styled if not wearing a hat.



HIP HOP (Ages 8-11) - Justin Madfes (Monday @ 5:40, Wednesday @ 4:45, Thursday (PL) @ 5:45 & Friday @ 5:15) "Run It"


Outfit: Put together an outfit that is **Black**, White and Gold. We want each student to be an individual with their own style. This can be pulled from the closet, borrowed, purchased at a thrift store or be a new school/Halloween outfit. The idea is for them to be able to wear some of it again or have worn it.

Be creative: Think layers, patterns, and textures to create an edgy, yet age-appropriate outfit. Create a funky, urban, semi-street wearable outfit with a flare. Bling or shiny silver would be awesome for this group. Words are okay but only if they are **BOLD** and go with the dance!

Accessories: Jewelry, gloves and hats are okay...but must be completely secure and not able to fall off.

Shoes: Any shoes that match the color scheme that are secure, can't fall off and good for dancing.

Hair: Hair can be in a ponytail, half up/half down or any style except completely down to avoid covering faces. Boys' hair should be neat and styled if not wearing a hat.



HIP HOP INT. (Ages 10+) - Justin Cole (Wednesday @ 2:30 & Thursday @ 3:45) "Move & Shake"

Outfit: Put together an outfit that is <u>Black</u>, <u>Camo & Gold</u>. We want each student to be an individual with their own style. This can be pulled from the closet, borrowed, purchased at a thrift store or be a cool new outfit. The idea is for them to be able to wear some of it again or have worn it.

Be creative: Think layers, patterns, and textures to create an edgy, yet age-appropriate outfit. Create a funky, urban, semi-street wearable outfit with a flare. A little bling like sequins and rhinestones are good. Words are okay but only if they are **BOLD** and go with the dance!

Accessories: Jewelry, gloves, hats, and hair pieces are okay...but must be completely secure and not able to fall off.

Shoes: Any athletic shoes, sneakers, boots or appropriate that are cute and match the theme.

Hair: Hair can be in a ponytail, half up/half down or any style except completely down to avoid covering faces. Keep in mind if dancers are in another number before or after Hip Hop that require a specific style, they may want to simply go with that one. Boys' hair should be neat and styled if not wearing a hat.



HIP HOP INT. (Ages 11+) - Taylor Jacobsen-Rios (Tuesday @ 6:30 & Wednesday @ 5:45) "Pump It Up"

Outfit: Put together an outfit that is <u>Black</u>, <u>White</u> & <u>Neon Green</u>. We want each student to be an individual with their own style. This can be pulled from the closet, borrowed, purchased at a thrift store or be a new school/Halloween outfit. The idea is for them to be able to wear some of it again or have worn it.

Be creative: Think layers, patterns, and textures to create an edgy, yet age-appropriate outfit. Create a funky, urban, semi-street wearable outfit with a flare. A little bling like sequins and rhinestones are good. Words are okay but only if they are **BOLD** and go with the dance!

Accessories: Jewelry, gloves, hats, and hair pieces are okay...but must be completely secure and not able to fall off.

Shoes: Any shoes that match the color scheme that are secure, can't fall off and good for dancing.

Hair: Hair can be in a ponytail, half up/half down or any style except completely down to avoid covering faces. Keep in mind if dancers are in another number before or after Hip Hop that require a specific style, they may want to simply go with that one. Boys' hair should be neat and styled if not wearing a hat.



HIP HOP BEG./CONT. (Ages 12+) - Justin Cole (Thursday 5:45) "Club Can't Handle Me" HIP HOP INT./ADV. (Ages 13-17) - Taylor (Wed. @ 6:45 & Thur. @ 6:45) "In My Feelings"


Outfit: Put together an outfit with <u>Black</u>, <u>White</u> <u>and RED</u>. We want each student to be an individual with their own style. This can be pulled from the closet, borrowed, purchased at a thrift store or be a new school/Halloween outfit. The idea is for them to be able to wear some of it again or have worn it.

Be creative: Think layers, patterns, and textures to create an edgy, yet age-appropriate outfit. Create a funky, urban, semi-street wearable outfit. Words are okay but only if they are **BOLD** and go with the dance!

Accessories: Jewelry, gloves, hats, and hair pieces are okay...but must be completely secure and not able to fall off.

Shoes: Any shoes that match the color scheme that are secure, can't fall off and good for dancing.

Hair: Hair can be in a ponytail, half up/half down or any style except completely down to avoid covering faces. Keep in mind if dancers are in another number before or after Hip Hop that require a specific style, they may want to simply go with that one. Boys' hair should be neat and styled if not wearing a hat.




JOY CREW JUNIORS (Ages 12+) - Taylor Jacobsen-Rios (Tuesday @ 7:30) <u>"Queen Beys"</u>

Outfit: With the management of JiM and Taylor, dancers' will create an outfit that is <u>Black</u>, <u>White</u> & Silver.

THEY ARE WORKING ON SELECTING ITEMS AND WE WILL INFORM YOU ON HOW TO PURCHASE THEM!

THIS IS THE COLOR SCHEME:




HIP HOP CREW TEEN CREW - Taylor Jacobsen-Rios (Thursday @ 7:45) "Don't Forget About Us"


Outfit: With the management of JiM and Taylor, dancers' will create an outfit that is <u>Black</u>, <u>White</u>, <u>and Hot Pink</u>.

THEY ARE WORKING ON SELECTING ITEMS AND WE WILL INFORM YOU ON HOW TO PURCHASE THEM!

THIS IS THE COLOR SCHEME:



Get The Party Started



2024 FINALE!! - Each dancer will need a JiM Shirt of their choice

Dancers will provide the rest of the outfit (pants, shorts, skirt, etc.) and accessorize with their own creativity in JiM colors (black, white, yellow, teal/aqua)

Shoes: Jazz, Hip Hop, or any street shoes that work

Hair: Same hair from previous dance

Let JOY Move You!